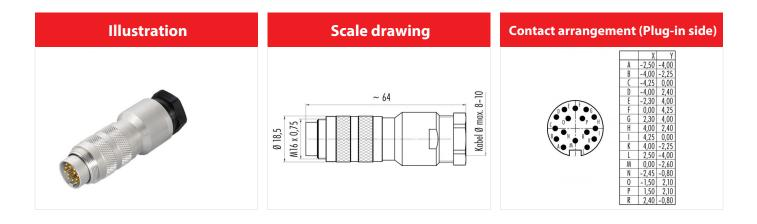
Product data sheet Miniature connectors



Product description

M16 IP67 cable connector, Contacts: 16, 8.0 - 10.0 mm, shieldable, solder, IP67, UL

Area Order number M16 IP67 series 423 99 5805 15 16



You can find the component part drawing and assembly instructions on the next page.

Technical data

General values

Connector design Connector locking system Termination Wire gauge (mm) Wire gauge (AWG) Cable outlet Upper limit temperature Lower limit temperature Customs tariff number Packaging Unit

Cable data

Approval 1

cable connector screw solder max. 0.25 mm² max. 24 8.0 - 10.0 mm 95 °C - 30 °C 85369010 20

UL

Electrical values

Rated current (40 °C) Rated voltage Rated impulse voltage Pollution degree Overvoltage category Insulating material group Insulation resistance EMC compliance Degree of protection Mechanical operation

Material

Contact material Contact plating Contact body material REACH SVHC 4 A 60 V 500 V 1 I III $\geq 10^{10} \Omega$ shieldable IP67 > 500 Mating cycles

CuZn (brass) Au (gold) PBT (UL94 V-0) CAS 7439-92-1 (Lead)



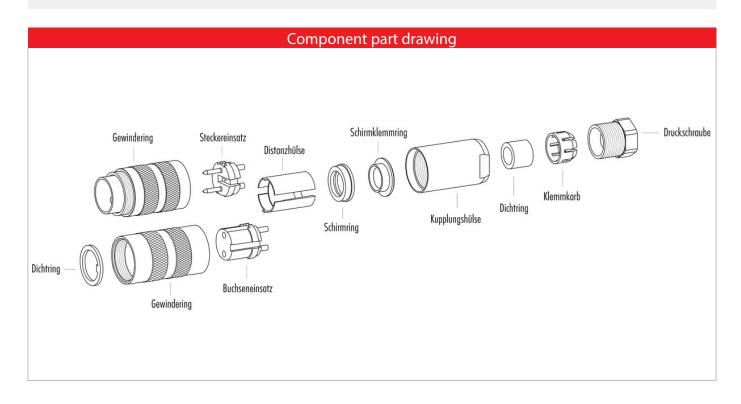
Product data sheet Miniature connectors



Product description

M16 IP67 cable connector, Contacts: 16, 8.0 - 10.0 mm, shieldable, solder, IP67, UL

Area Order number M16 IP67 series 423 99 5805 15 16

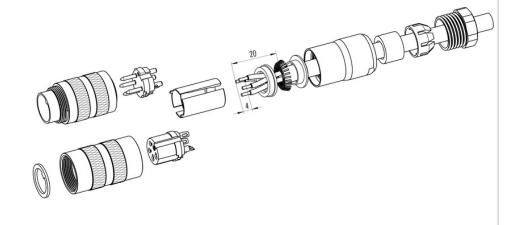


Assembly instructions / Panel cut-out

Gerade Version

(Ausführung mit Schirmklemmring)

- Druckschraube, Klemmkorb, Dichtung, Distanzhülse und ersten Schirmklemmring auffädeln.
- 2. Litzen abisolieren, Schirm aufweiten und zweiten Schirmklemmring auffädeln.
- Litzen anlöten, Distanzhülse montieren, die beiden Klemmringe mit dem Schirm zusammenschieben und überstehenden Schirm abschneiden.
- 4. Übrige Teile gemäß Darstellung montieren.





Product data sheet Miniature connectors



Product description

M16 IP67 cable connector, Contacts: 16, 8.0 - 10.0 mm, shieldable, solder, IP67, UL

Area Order number M16 IP67 series 423 99 5805 15 16

Security notices

The connectors are designed for use in plant, control system and electrical equipment. The end user is responsible for checking whether the connectors are suitable for use in other applications.

Connectors with degree of protection IP 67 and IP 68 are not suitable for use under water. When used outdoors, the connectors must be separately protected against corrosion. For further information about IP degrees of protection refer to 'Technical support' in the Download Centre.

To lock the cable connector to the equipment connector, the threaded ring is tightened until it is 'finger-tight' (approx. 50 cNm).

